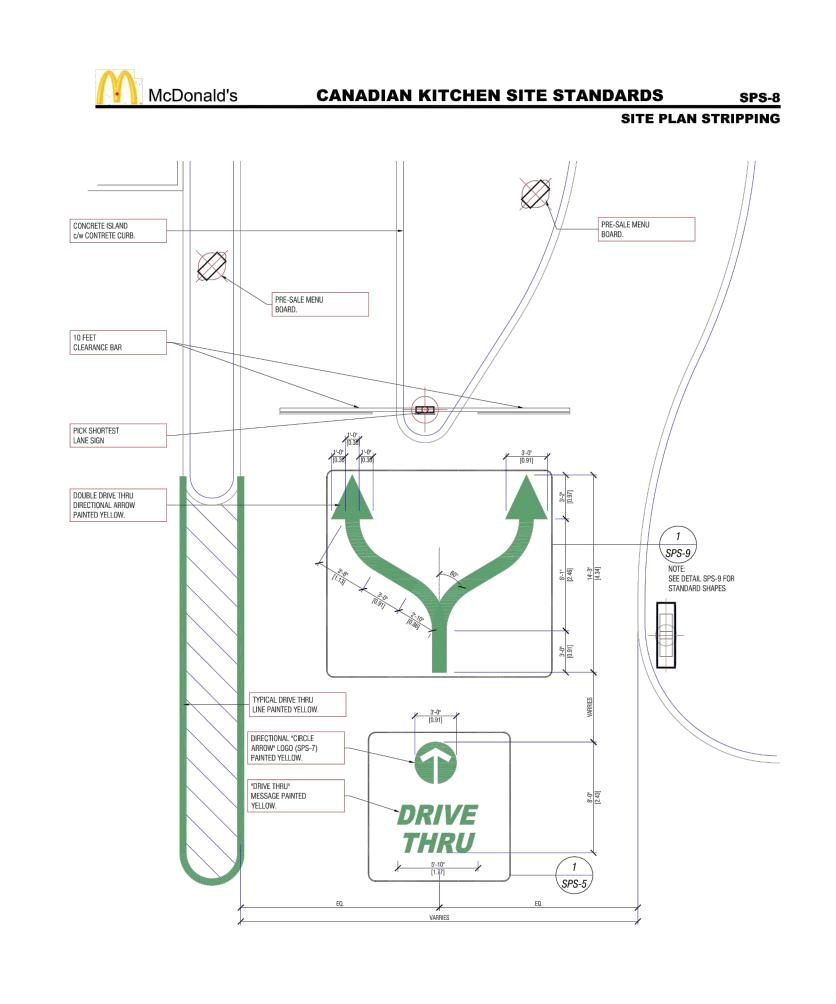
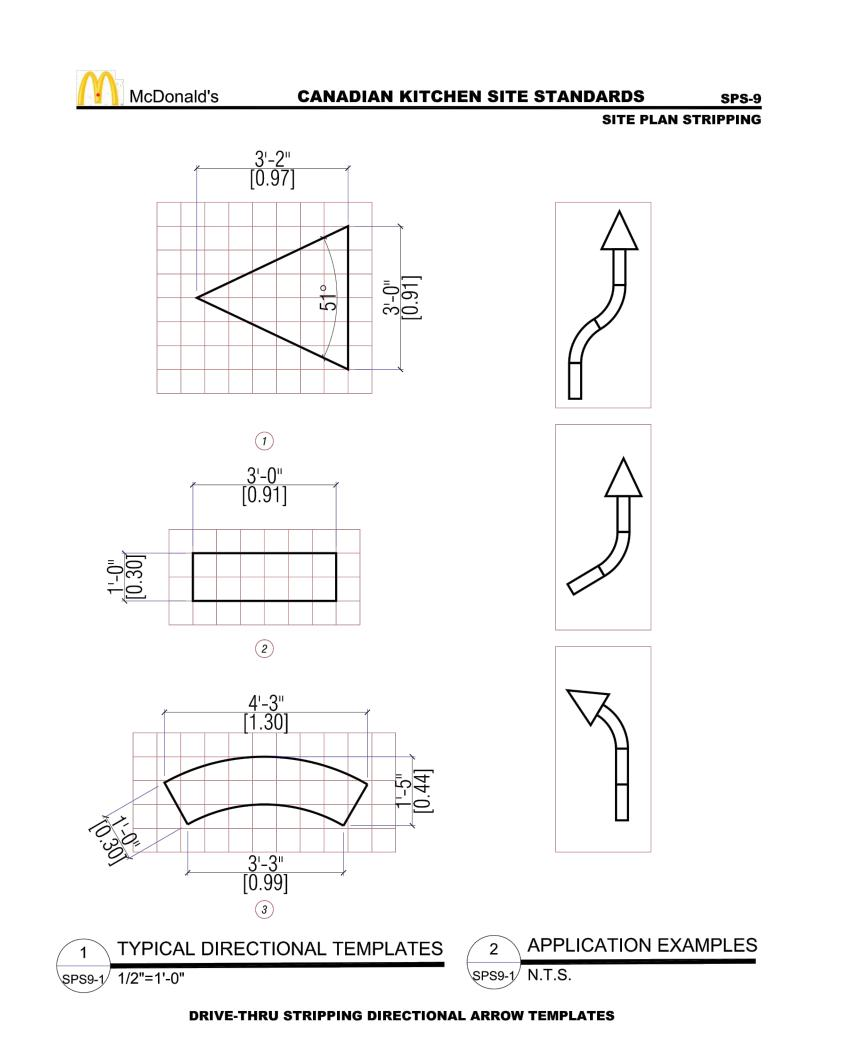


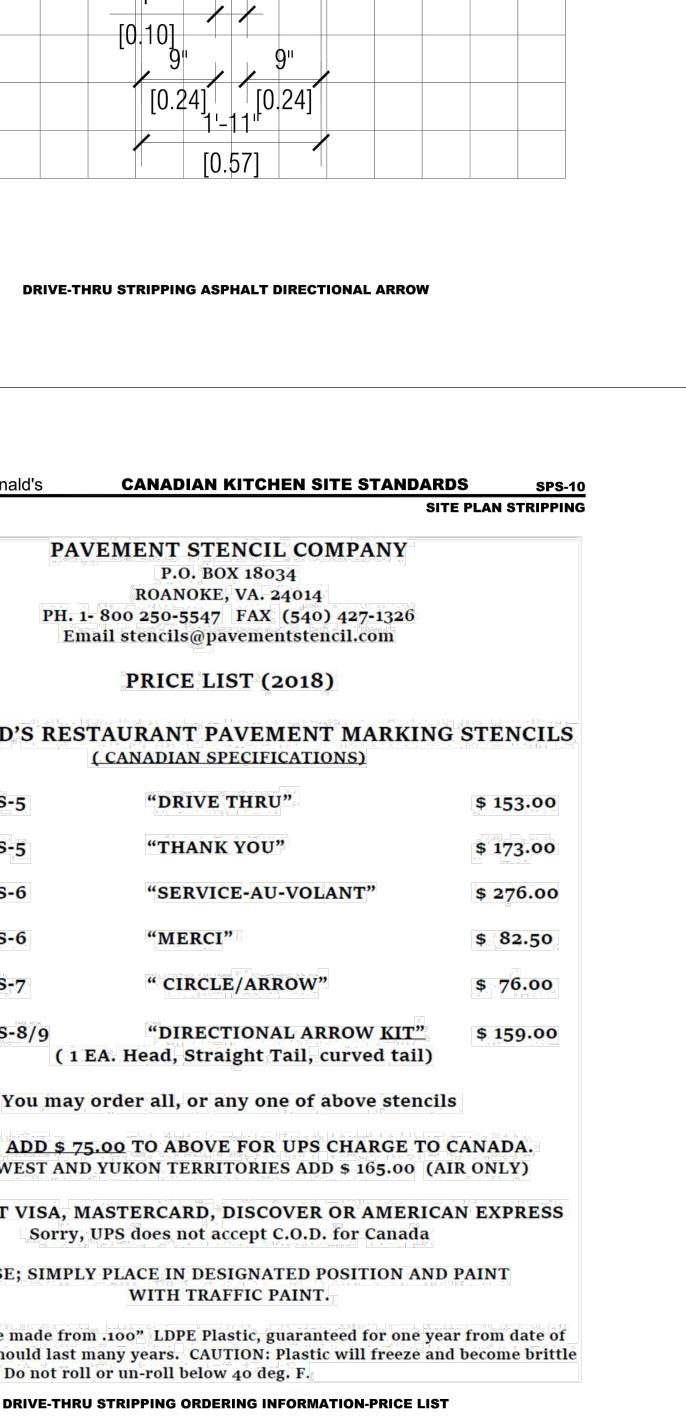
DRIVE-THRU STRIPPING ASPHALT DIRECTIONAL ARROW



DRIVE-THRU STRIPPING ENTRANCE DETAIL







McDonald's Restaurants

of Canada Ltd.

McDonald's Place

Toronto, Ontario

Fax: 416-446-3376

D FOR TENDER **DESCRIPTION**

DRAWING ISSUE RECORD

SOLELY BEEN PREPARED

PURPOSES. FOR THE USE OF THE RECEIPIENT AND

RESPONSABILITY ON THE PART OF IBI GROUP. IBI **GROUP DOES NOT TAKE** ANY LIABILITY FOR ANY

CONSEQUENTIAL LOSS

INFORMATION ON THIS

ALL INFORMATION IS TO BE

ARISING FROM ANY

THIS DOCUMENT HAS

FOR INFORMATION

WITHOUT ANY

DIRECT OR

DRAWING.

VERIFIED.

SUB-CONSULTANT

PRIME CONSULTANT

PROJECT

DRAWN BY:

CHK'D BY:

SHEET TITLE

SCALE:

DATE:

SHEET

IBI GROUP

PROJECT NO: 110188

200-360 James Street North

tel 905 546 1010 ibigroup.com

McDONALD'S

28622- GRETZKY

299 WAYNE GRETZKY PARKWAY

TN

TW

BRANTFORD, ON

AS NOTED

2020-01-21

SIGNAGE & SITE

DETAILS 1

Hamilton ON L8L 1H5 Canada

COMMITMENT OR

McDonald's M3C 3L4

Tel: 416-443-1000 Fax: 416-446-3376

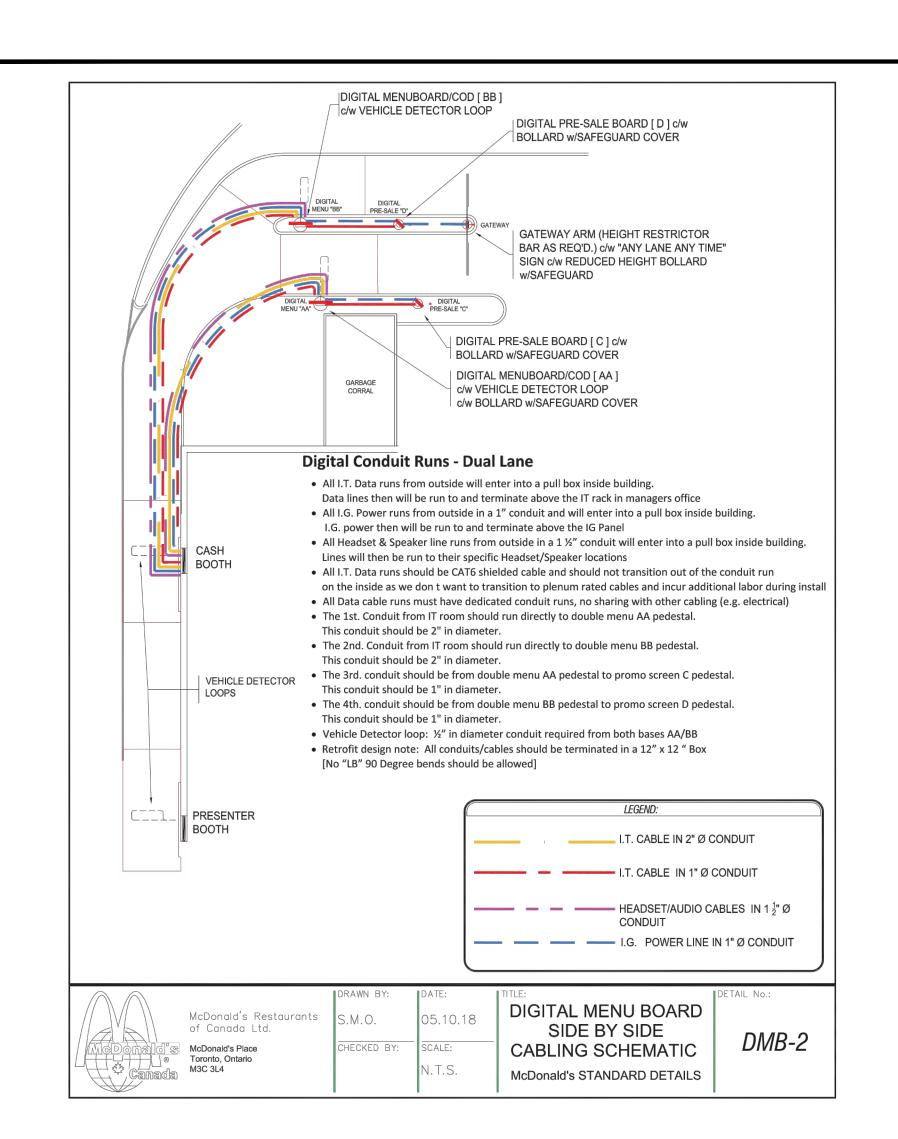
Any reproduction or distribution for any purpose other than authorized

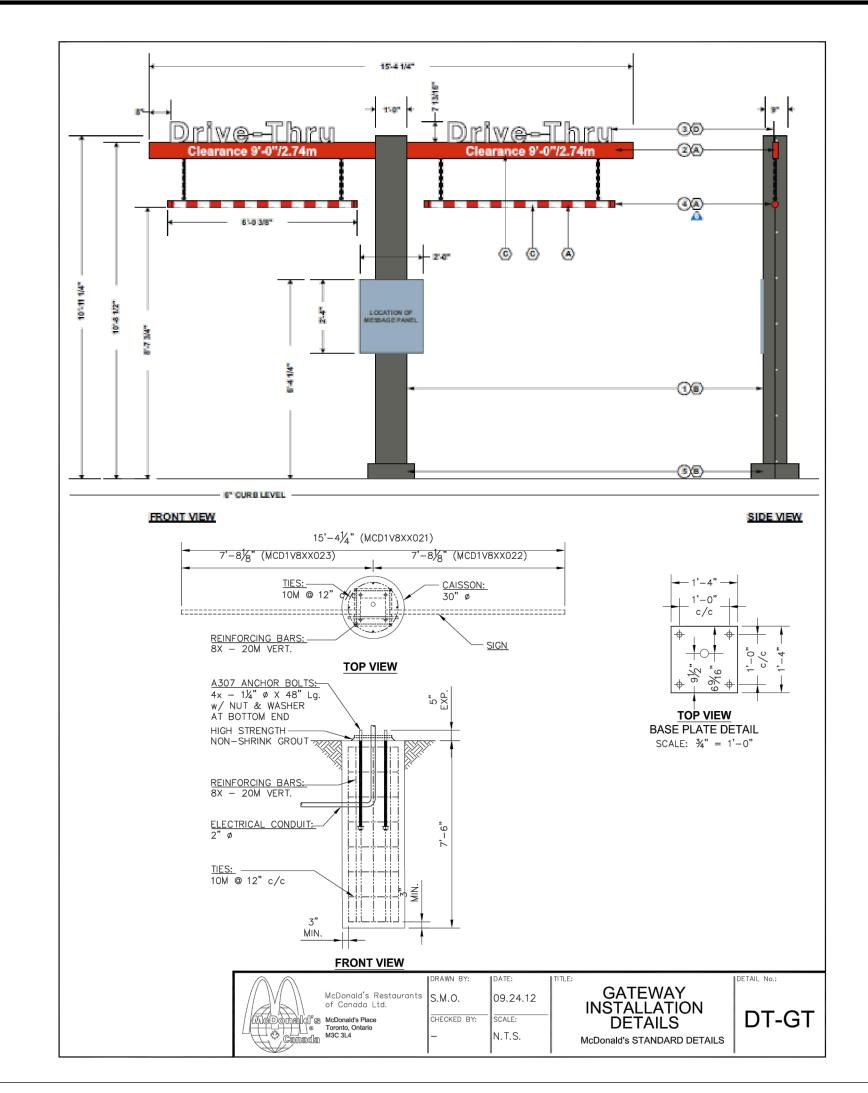
by IBI Group is forbidden. Written dimensions shall have precedence

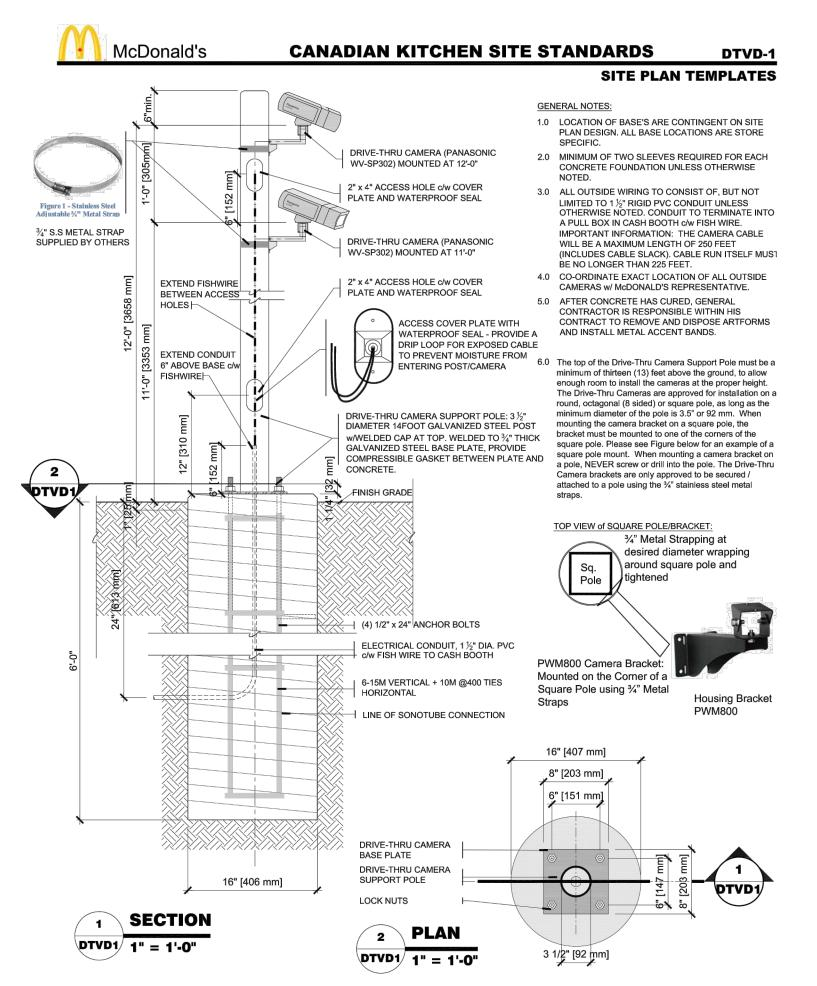
nformed of any variations from the dimensions and conditions show

on the drawing. Shop drawings shall be submitted to IBI Group for COPYRIGHT © 2020 IBI GROUP PROFESSIONAL SERVICES (CANADA) INC.

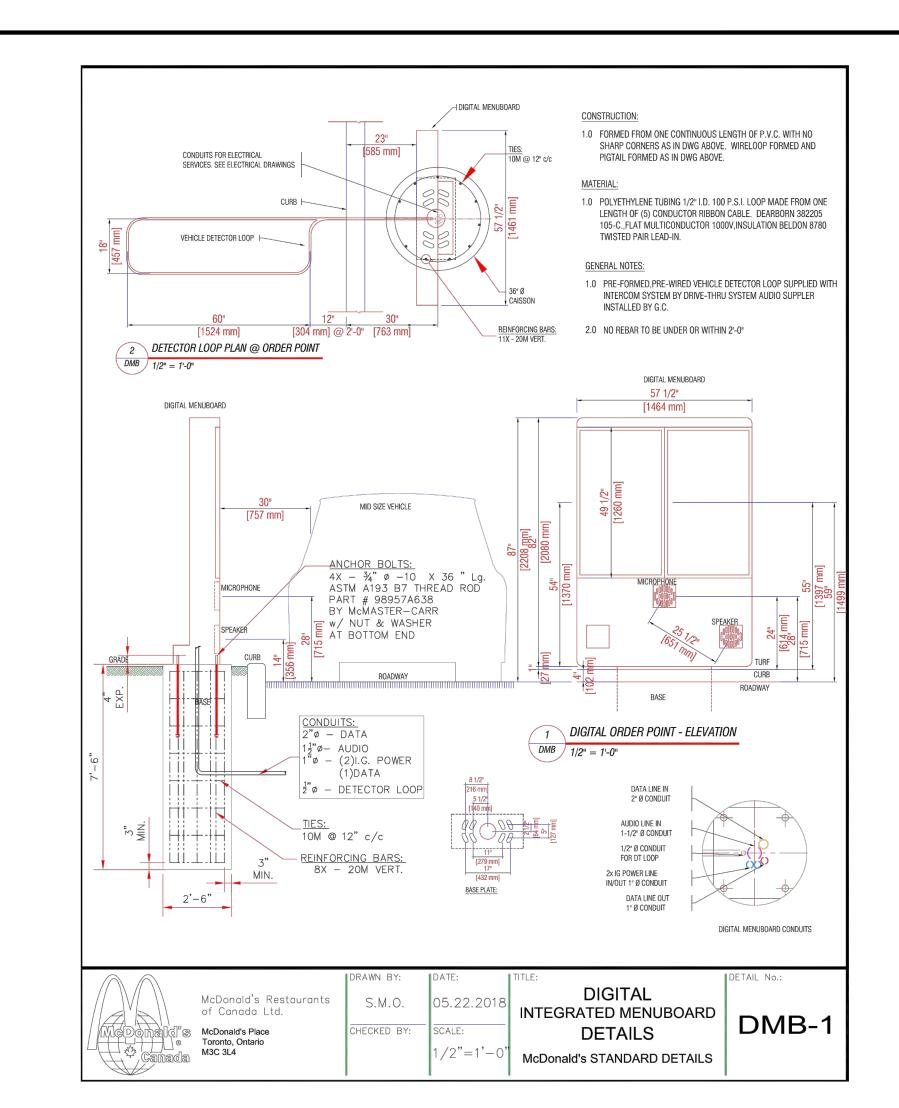
all dimensions and conditions on the job and IBI Group shall be

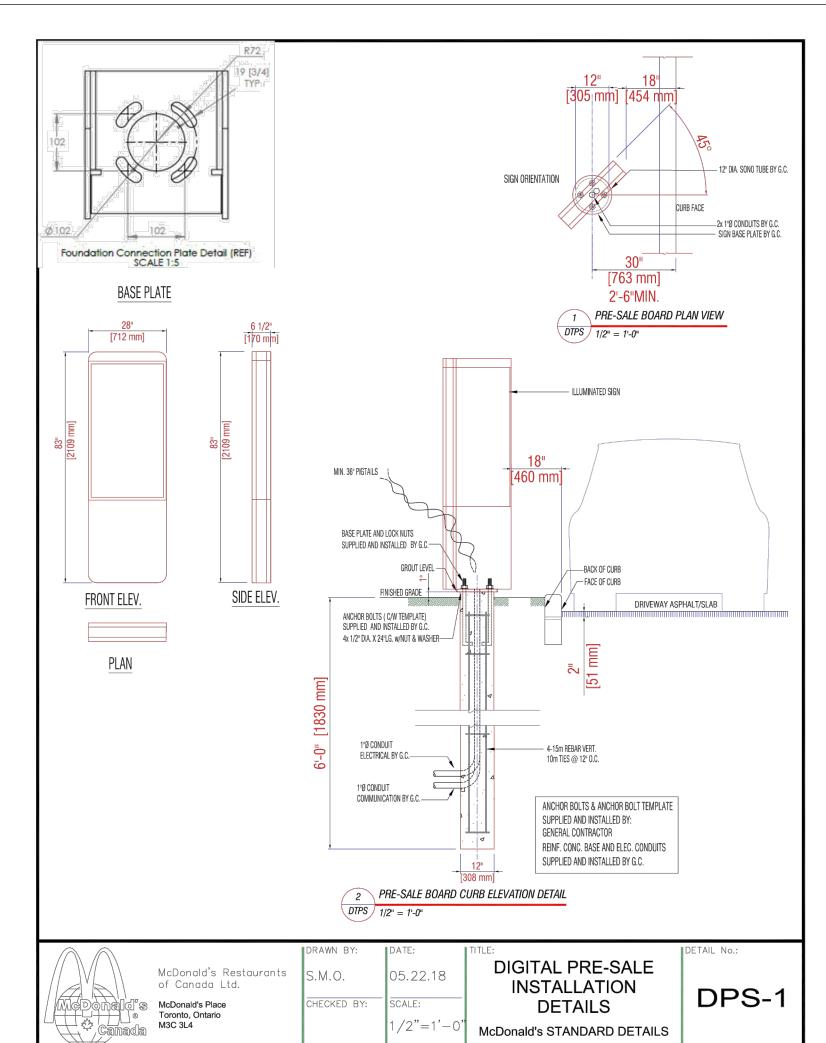







DUAL LANE DRIVE-THRU CAMERA POST DETAIL





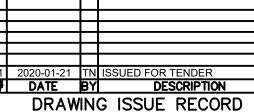


COPYRIGHT

Any reproduction or distribution for any purpose other than authorized by IBI Group is forbidden. Written dimensions shall have precedence over scaled dimensions. Contractors shall verify and be responsible for all dimensions and conditions on the job and IBI Group shall be informed of any variations from the dimensions and conditions shown on the drawing. Shop drawings shall be submitted to IBI Group for approval before proceeding with fabrication.

COPYRIGHT © 2020

IBI GROUP PROFESSIONAL SERVICES (CANADA) INC.



THIS DOCUMENT HAS SOLELY BEEN PREPARED FOR INFORMATION PURPOSES. FOR THE USE OF THE RECEIPIENT AND WITHOUT ANY COMMITMENT OR RESPONSABILITY ON THE PART OF IBI GROUP. IBI **GROUP DOES NOT TAKE** ANY LIABILITY FOR ANY DIRECT OR CONSEQUENTIAL LOSS ARISING FROM ANY INFORMATION ON THIS DRAWING.

ALL INFORMATION IS TO BE VERIFIED.

SUB-CONSULTANT

PRIME CONSULTANT

IBI GROUP
200-360 James Street North
Hamilton ON L8L 1H5 Canada
tel 905 546 1010

ibigroup.com

McDONALD'S

28622- GRETZKY 299 WAYNE GRETZKY PARKWAY BRANTFORD, ON

PROJECT NO: 110188

DRAWN BY: TN

CHK'D BY: TW

SCALE: AS NOTED

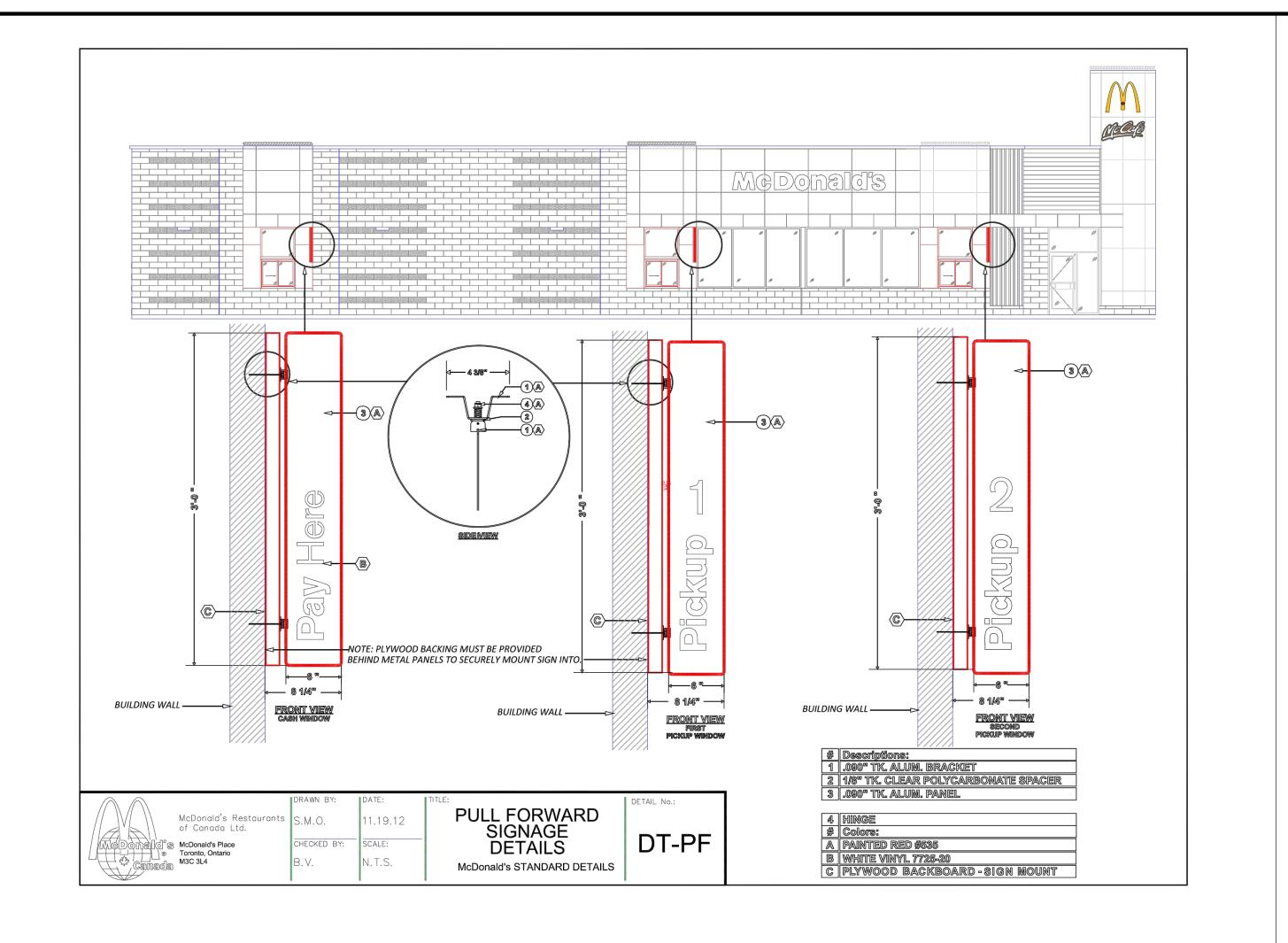
DATE: 2020-01-21

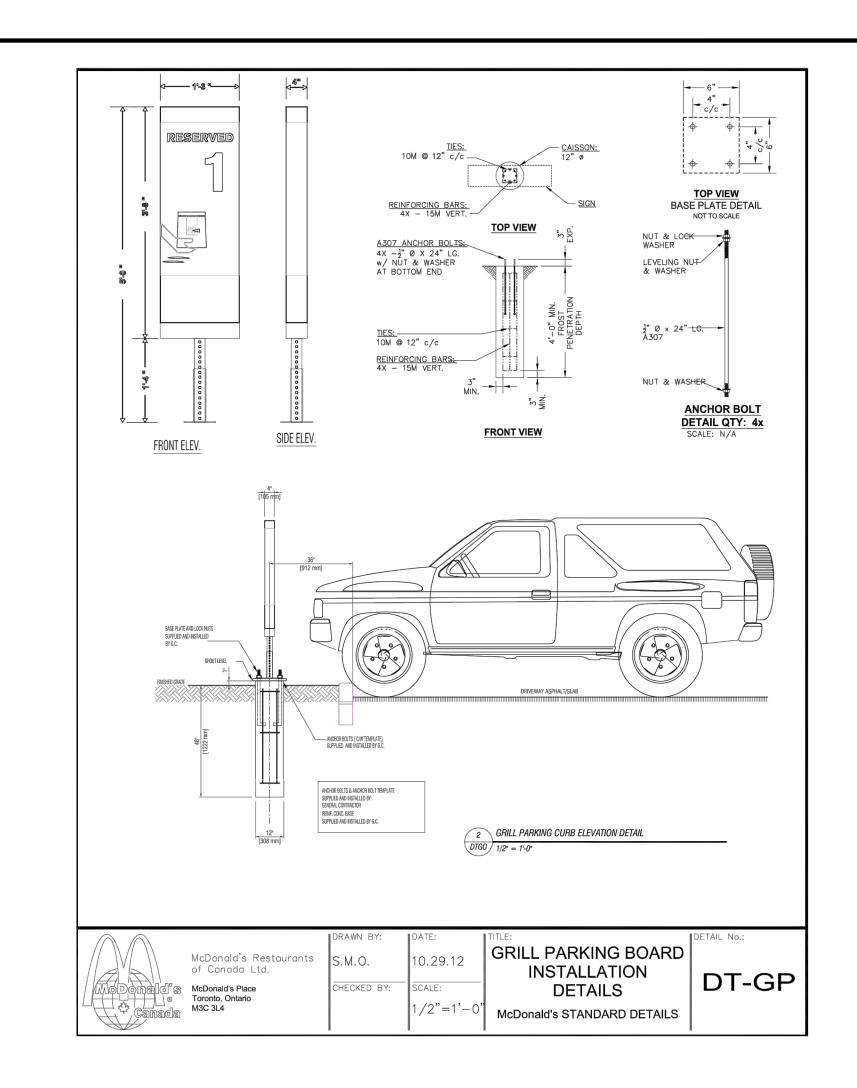
SHEET TITLE


SIGNAGE & SITE DETAILS 2


SSD2

SHEET









COPYRIGHT

Any reproduction or distribution for any purpose other than authorized by IBI Group is forbidden. Written dimensions shall have precedence over scaled dimensions. Contractors shall verify and be responsible fall dimensions and conditions on the job and IBI Group shall be informed of any variations from the dimensions and conditions shown on the drawing. Shop drawings shall be submitted to IBI Group for approval before proceeding with fabrication.

COPYRIGHT © 2020 IBI GROUP PROFESSIONAL SERVICES (CANADA) INC.

1 2020-01-21 TN ISSUED FOR TENDER DATE BY DESCRIPTION

DRAWING ISSUE RECORD THIS DOCUMENT HAS SOLELY BEEN PREPARED FOR INFORMATION PURPOSES. FOR THE USE OF THE RECEIPIENT AND WITHOUT ANY COMMITMENT OR RESPONSABILITY ON THE PART OF IBI GROUP. IBI **GROUP DOES NOT TAKE** ANY LIABILITY FOR ANY DIRECT OR CONSEQUENTIAL LOSS ARISING FROM ANY INFORMATION ON THIS DRAWING.

ALL INFORMATION IS TO BE VERIFIED.

SUB-CONSULTANT

PRIME CONSULTANT

IBI GROUP
200-360 James Street North
Hamilton ON L8L 1H5 Canada
tel 905 546 1010
ibigroup.com

PROJECT

McDONALD'S 28622- GRETZKY

299 WAYNE GRETZKY PARKWAY BRANTFORD, ON

PROJECT NO: 110188

DRAWN BY: TN

CHK'D BY: TW

SCALE: AS NOTED

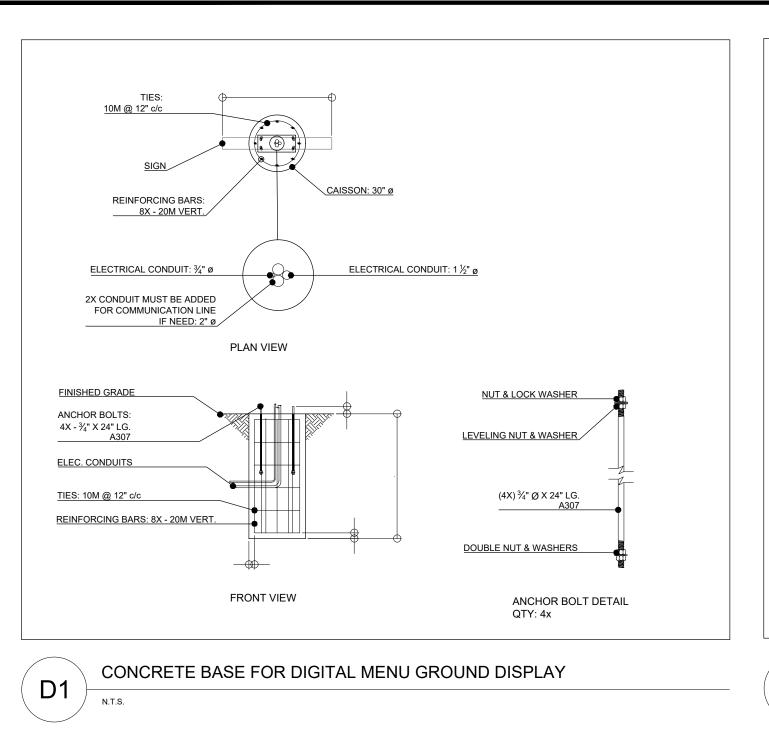
DATE: 2020-01-21

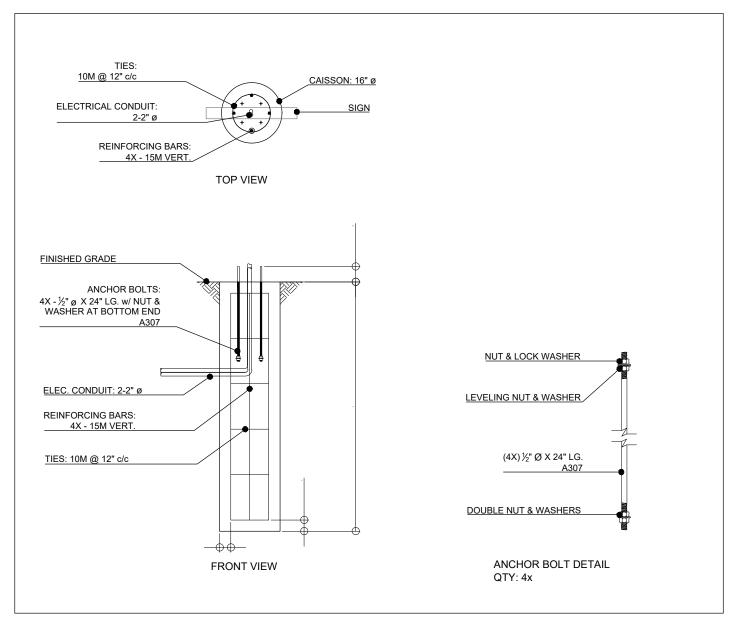
SHEET TITLE

SIGNAGE & SITE DETAILS 3

SSD3

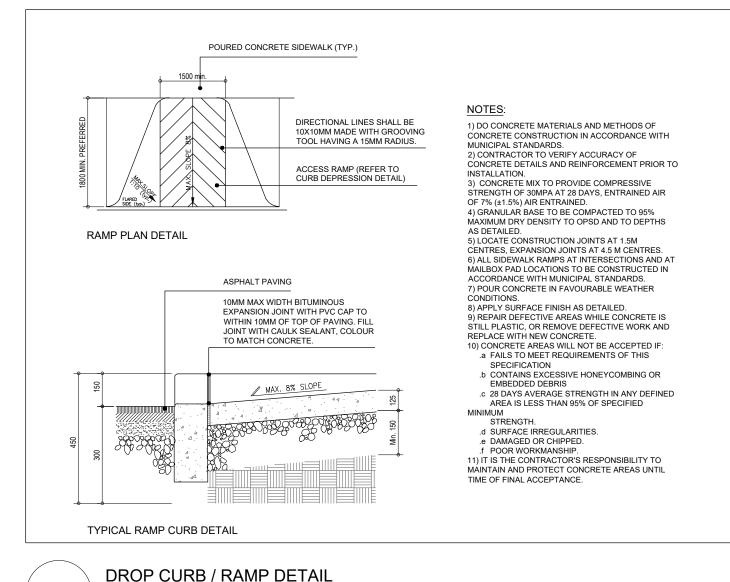
SHEET 5 OF 7





CONCRETE BASE FOR DIGITAL PRE-SELL GROUND DISPLAY

D4



BROOM FINISHED

(6")

(6")

DRIVE THRU SIDEWALK

125 mm

150 mm

(6")

150 mm (MIN) 150 mm (MIN) 150 mm (MIN)

(6") (MIN) (6") (MIN) (6") (MIN)

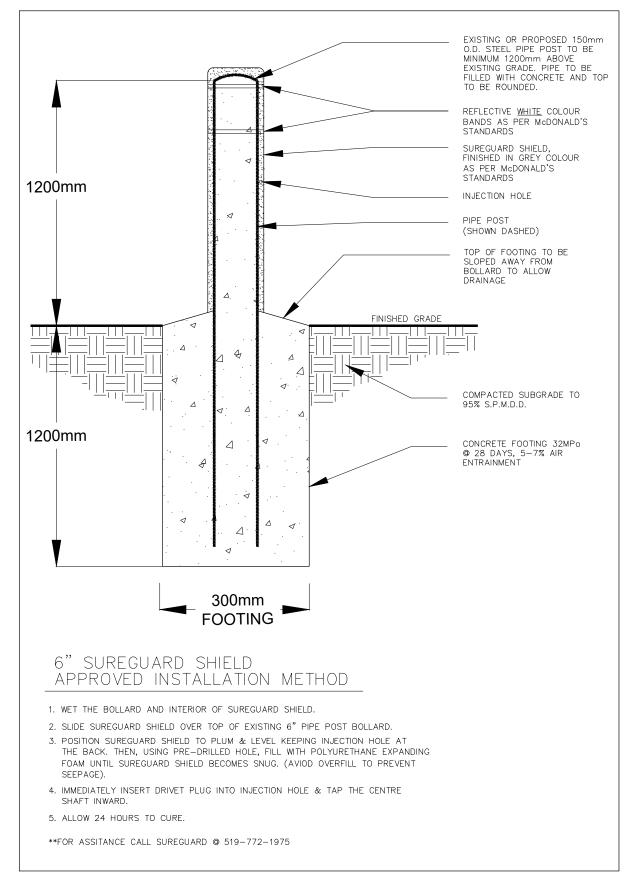
CONCRETE PAVING

LANE

150 mm (6")

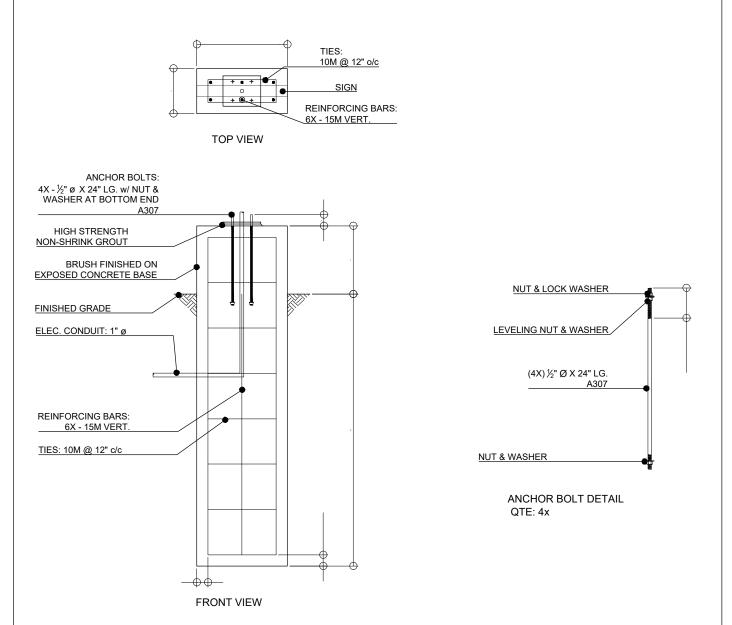
(6")

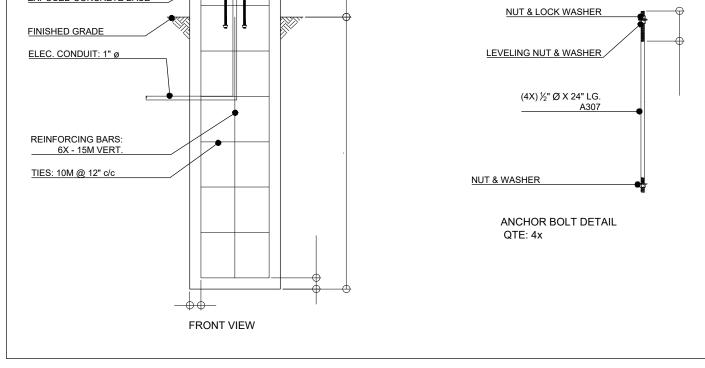
D6





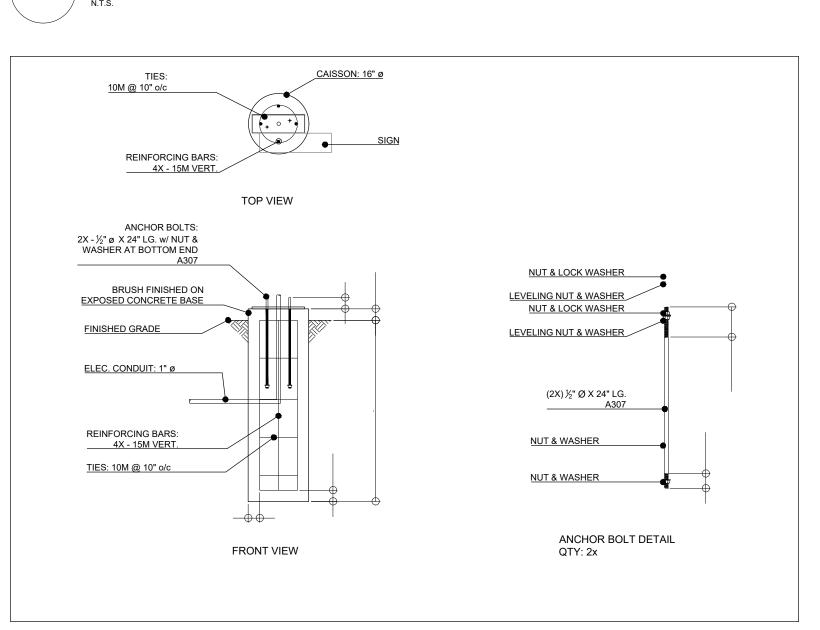
TYPICAL BOLLARD DETAIL WITH 6" SUREGUARD SHIELD

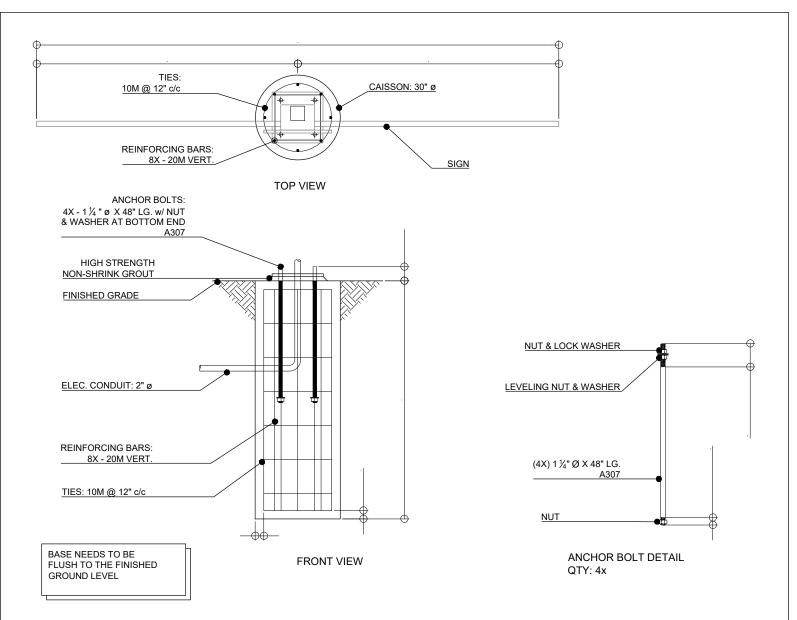






CONCRETE BASE FOR 4'-2" BOLLARD SIGN

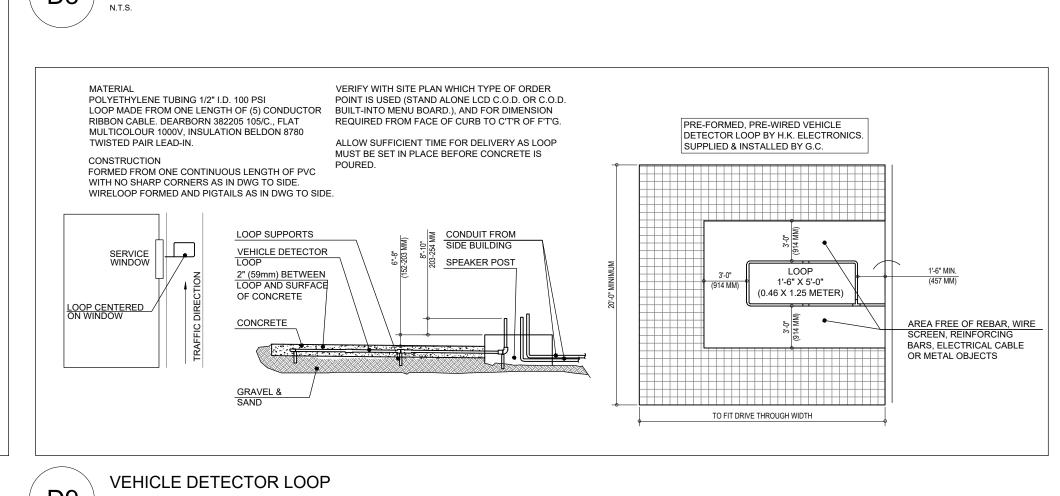


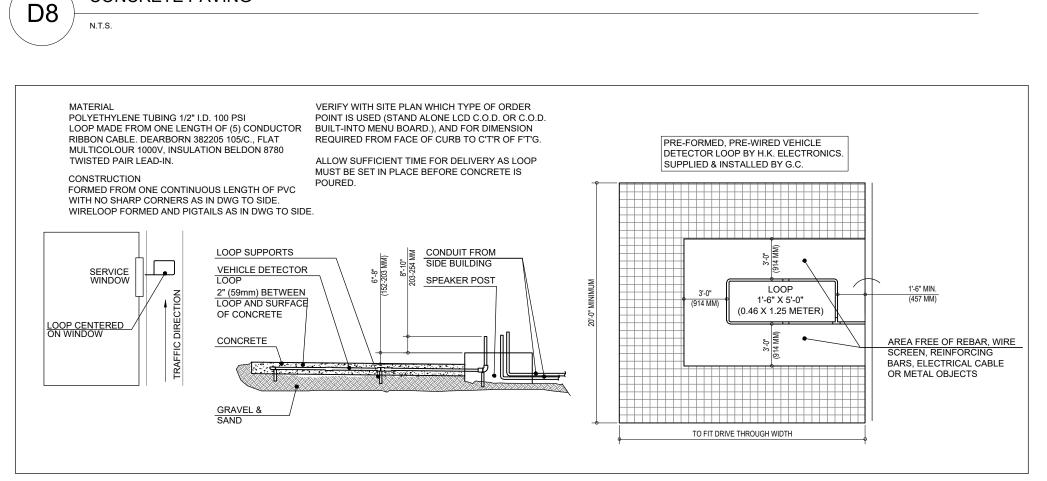


CONCRETE BASE FOR McDONALD VHD

D5

N.T.S.





WAY OR 6"x6"x6/6 WIRE MESH

DETECTOR LOOP

COMPACTION

SEE VEHICLE DETECTOR LOOP FOR REBAR CLEARANCES AROUND

CLASS II AGGREGATE BASE
COMPACT ED TO MIN. 98% RELATIVE

COMPACT EXISTING SUB-GRADE TO A MIN. OF 98% STANDARD PROCTOR

D9 N.T.S.

FILE:3:\110188_McD_Gretzky\5.9 Drawings\59p\n\current\110188SSD.dwg LAYOU1:SSD4 LAST SAVED BY:Tran.nguyen, Tuesday, January 21, 2020 12:56:15 PM PLOTTED BY:Tran Nguyen Wednesday, January 22, 2020 1:40:46 PM

McDonald's M3C 3L4 Tel: 416-443-1000 Fax: 416-443-1000 Any reproduction or distribution for any purpose other than authorized by IBI Group is forbidden. Written dimensions shall have precedence over scaled dimensions. Contractors shall verify and be responsible for all dimensions and conditions on the job and IBI Group shall be nformed of any variations from the dimensions and conditions show on the drawing. Shop drawings shall be submitted to IBI Group for approval before proceeding with fabrication. COPYRIGHT © 2020 IBI GROUP PROFESSIONAL SERVICES (CANADA) INC. 2020-01-21 TN ISSUED FOR TENDER

DATE BY DESCRIPTION DRAWING ISSUE RECORD SEALS PROVIDE EXPANSION JOINTS AS FOLLOWS: DEPTH: FULL DEPTH CONT. LENGTH PROVIDE JOINT FILLER IN EXPANSION JOINTS SPACING: 6000MM ON CENTER MAX SEPARATING CONCRETE CURBS.BUILDINGS. OR OTHER PERMANENT STRUCTURES FROM SIDEWALK, DRIVEWAYS, ECT.

ALL JOINTS TO BE TOOL FINISHED PROVIDE CONTROL JOINTS AS FOLLOWS; DEPTH: MIN ¹/₄" CONT. LENGTH AT SIDEWALKS < 3m IN WIDTH; PROVIDE SQUARE SECTIONS AT SIDEWALKS <3m IN WIDTH; PROVIDE SQUARE SECTIONS OF 3m IN ANY DIMENSIONS TO A WIDTH TO LENGTH RATIO NO EXCEEDING PROVIDE JOINTS IN CONTINUOUS RUNS ALL JOINTS TO BE TOOL FINISHED

SUB-CONSULTANT

PRIME CONSULTANT

IBI GROUP 200-360 James Street North Hamilton ON L8L 1H5 Canada tel 905 546 1010 ibigroup.com

PROJECT

McDONALD'S 28622- GRETZKY 299 WAYNE GRETZKY PARKWAY

BRANTFORD, ON

McDonald's Restaurants

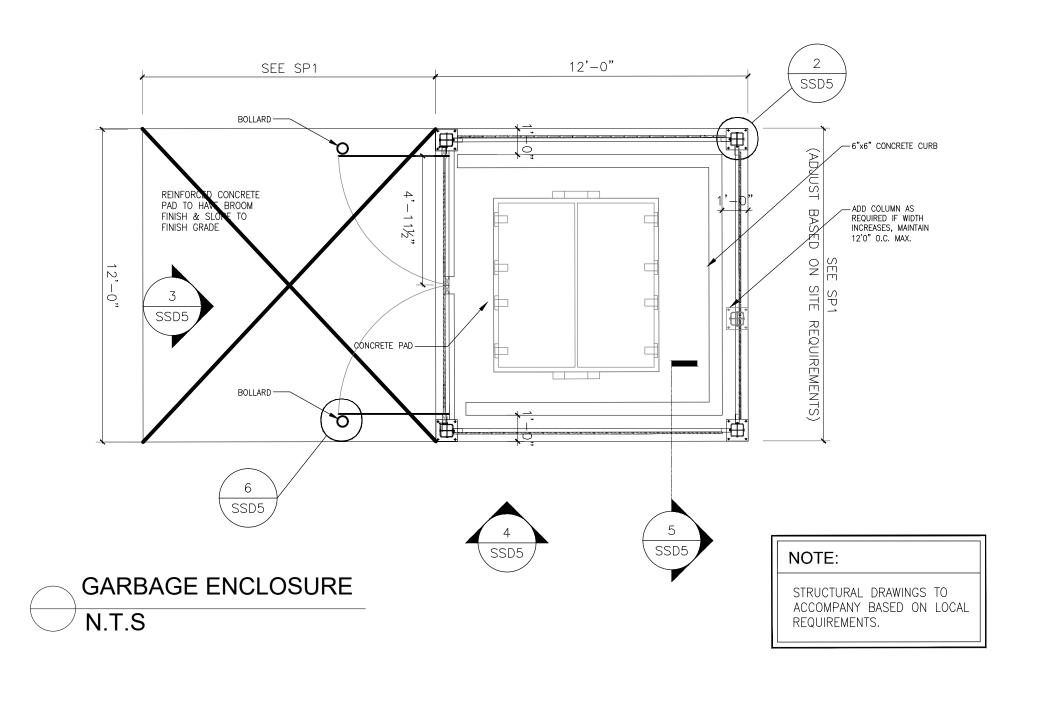
of Canada Ltd.

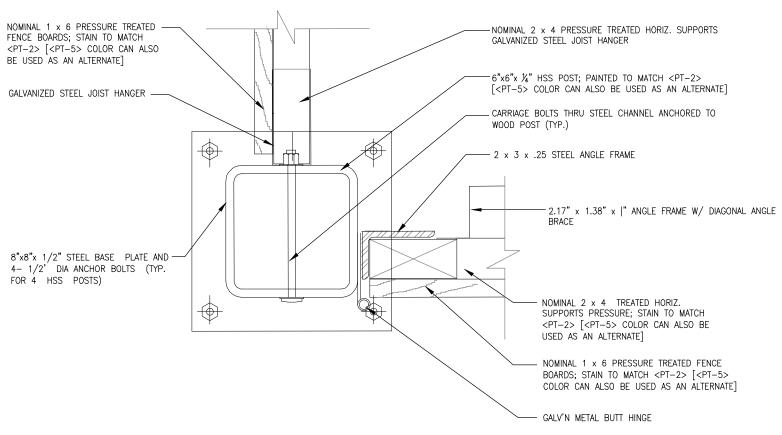
McDonald's Place

Toronto, Ontario

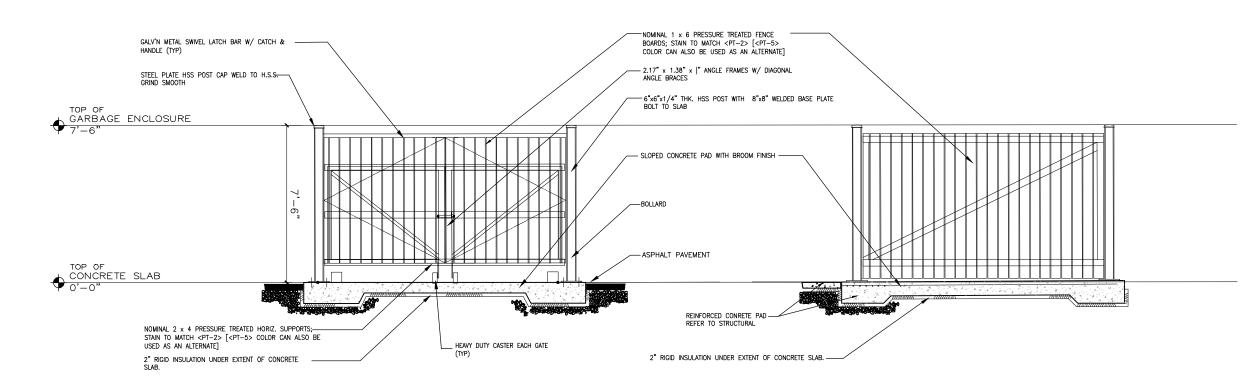
PROJECT NO: 110188 DRAWN BY: TN CHK'D BY: TW SCALE: AS NOTED DATE: 2020-01-21 SHEET TITLE

SIGNAGE & SITE **DETAILS 4**





BASE PLATE / POST DETAIL SSD5 N.T.S



- STEEL PLATE HSS POST CAP WELD TO H.S.S. GRIND SMOOTH GARBAGE ENCLOSURE - 6"x6"x1"THK. HSS POST; PAINTED TO MATCH <PT-2> [<PT-5> COLOR CAN ALSO BE USED AS AN ALTERNATE] -NOMINAL 1 x 6 PRESSURE TREATED FENCE BOARDS; STAIN TO MATCH <PT-2> [<PT-5> COLOR CAN ALSO BE USED AS AN ALTERNATE] 6"x6" CONCRETE - NOMINAL 2 x 4 PRESSURE TREATED HORIZ. SUPPORTS; STAIN TO MATCH <PT-2> [<PT-5> COLOR CAN ALSO BE USED AS AN ALTERNATE] CONCRETE SLAB -8"x8"x 1/2" STEEL BASE PLATE AND 4- 1/2' DIA ANCHOR BOLTS (TYP. FOR 4 HSS POSTS)

TYPICAL GARBAGE ENCLOSURE DETAIL SSD5 N.T.S

TYPICAL GARBAGE ENCLOSURE DETAIL SSD5 N.T.S

TYPICAL GARBAGE ENCLOSURE DETAIL SSD5 N.T.S

6" Ø OUTSIDE STEEL PIPE FILLED WITH CONCRETE SET INTO SONO TUBE BASE ENCASED WITH GREY "SUREGUARD" PLASTIC BOLLARD SHIELD TOP OF ASPHALT OR CONCRETE PAVING 2'-0" DIA. CONCRETE SONO TUBE BASE

TYPICAL BOLLARD DETAIL SSD5 N.T.S

EXTERIOR FINISHES SCHEDULE

ALL EXTERIOR PAINT FINISHES TO BE DULUX PAINT / NO SUBSTITUTES; CONTRACTOR TO ORDER DIRECTLY FROM DULUX REFERENCING 'MCDONALD'S ACCOUNT' AND USING MCD__ COLOR CODES APPROVED BY MCDCA AND ON FILE WITH APPROVED DISTRIBUTORS OF DULUX PAINT PRODUCTS;

ALL EXTERIOR STAIN FINISHES TO BE NAWKAW AND ORDERED DIRECTLY THROUGH NAWKAW USING COLOR NAME AS OUTLINED

IN THE CASE WHERE EXISTING MASONRY/ STUCCO HAS BEEN PREVIOUSLY PAINTED, CONTRACTOR IS NOT TO APPLY STAIN, RATHER REPAINT TO MATCH SPECIFIED COLOUR. ANY QUESTIONS OR DISCREPANCIES SHOULD BE ADDRESSED TO THE ARCHITECT PRIOR TO ORDERING REQUIRED MATERIALS.

COLOR TO MATCH/"CREEN CIS/TERRACON"/ YYY DUKUX PAMTS MOD43 (EXTERIOR/WG SATIN/WAX/LATEX).

COLOR TO MATCH "CHARCOAL GREY" METALS: DULUX PAINT MCD44 (DEVTHANE 379)

- $\langle P^{T-2} \rangle$ alpolic metal: MZG-GREY (alpolic & alpolic/fr materials) OTHERS: DULUX PAINT MCD42 (EXTERIOR WG SATIN MAX LATEX) MASONRY/STUCCO STAIN: NAWKAW "CHARCOAL GREY"
- COLOR TO MATCH "CHESTNUT BROWN"

 DULUX PAINT MCD37 (EXTERIOR WG SATIN MAX LATEX)

COLOR TO MATCH "REGENT GREY"

//_ / COLOR TO/MATCH/"MCDCA YELLOW"/ PT-4 BULUX PAMT MCD41 (EXTERIOR WG SATIM MAX LATEX).

METALS: DULUX PAINT MCD48 (DEVTHANE 379) OTHERS: DULUX PAINT MCD49 (EXTERIOR WG SATIN MAX LATEX) MASONRY/STUCCO STAIN: NAWKAW "REGENT GREY"

PT-6 BULUX PAMT MCD38 (EXTERIOR WG / øykux pamt/mcd38/(exterior wg/satim max katex)/ 1/2/ KOKOR 70/MATCH/"WOXDSTACK BRAWM"/ KPZY DUŁUX PAINTS MOD47 KEXTERIOR/WG SATIN/WAX/LATEX)

COLOR TO MATCH "BONE WHITE" (PT-8) ALPOLIC METAL: BONE WHITE (ALPOLIC & ALPOLIC/fr MATERIALS) DULUX PAINT MCD51 (EXTERIOR WG SATIN MAX LATEX)

/// KOKOR 70/MATCH/"IROM GRAY" PT-9 DUKUX PAMT/MCD39 (EXTERIOR WG/SATIM MAX KATEX) COLOR TO MATCH WALLS "MCDCA RED"

⟨PT-10⟩ ALPOLIC METAL: RON-RED (ALPOLIC & ALPOLIC/fr MATERIALS) DULUX PAINT MCD40 (EXTERIOR WG SATIN MAX LATEX)

COLOR TO MATCH "FROST GREY" METALS: DULUX PAINI MCD52 (DEVIHANE 3/9)
MASONRY/STUCCO STAIN: NAWKAW "FROST GREY" OTHERS: DULUX PAINT MCD50 (EXTERIOR WG SATIN LATEX)

GENERAL NOTES:

CONSTRUCTION SHALL CONFIRM TO THE CURRENT VERSION OF THE BUILDING CODE; LOCAL ZONING AND BY-LAW PROVISIONS. ANY WORK WHICH CONTRAVENES THE BUILDING CODE, THE LOCAL ZONING AND/OR THE LOCAL BY-LAWS SHALL BE REMOVED / CORRECTED AT CONTRACTORS EXPENSE.

CONTRACTOR TO SITE VERIFY ANY AND ALL DIMENSIONS PRIOR TO COMMENCEMENT OF WORK. REPORT ANY AND ALL DISCREPANCIES AND/OR POTENTIAL INTERFERENCE WITH LOCATION OF WORK.

CONTRACTOR TO VERIFY STRUCTURAL, MECHANICAL, ELECTRICAL, AND/OR INTERIOR DESIGN DRAWINGS AS THEY APPLY FOR EACH TRADE APPLICABLE TO THE PROJECT.

CONTRACTOR TO SUBMIT 2 SETS OF SAMPLES FOR APPROVAL FOR ANY AND ALL SUBSTITUTES BEING CONSIDERED. ANY SUBSTITUTES USED WITHOUT APPROVAL SHALL BE REMOVED FROM SITE AND ANY RELATED COSTS FOR CORRECTION, DISPOSAL AND/OR RETURN OF MATERIALS SHALL BE AT CONTRACTORS EXPENSE.

ALL WOOD MATERIALS EXPOSED TO THE ELEMENTS SHALL BE PRESSURE TREATED OR OTHERWISE COATED.

ALL EXPOSED STEEL MEMBERS SHALL BE COATED TO RESIST THE ELEMENTS PER STRUCTURAL DRAWINGS

McDonald's Restaurants of Canada Ltd. McDonald's Place Toronto, Ontario McDonald's M3C 3L4 <u>Camada</u> Tel: 416-443-1000 Fax: 416-446-3376

Any reproduction or distribution for any purpose other than authorized by IBI Group is forbidden. Written dimensions shall have precedence over scaled dimensions. Contractors shall verify and be responsible for all dimensions and conditions on the job and IBI Group shall be ormed of any variations from the dimensions and conditions shown on the drawing. Shop drawings shall be submitted to IBI Group for

pproval before proceeding with fabrication. COPYRIGHT © 2020 IBI GROUP PROFESSIONAL SERVICES (CANADA) INC.

DATE BY DESCRIPTION DRAWING ISSUE RECORD

SUB-CONSULTANT

PRIME CONSULTANT



200-360 James Street North Hamilton ON L8L 1H5 Canada tel 905 546 1010 ibigroup.com

McDONALD'S 28622- GRETZKY 299 WAYNE GRETZKY PARKWAY

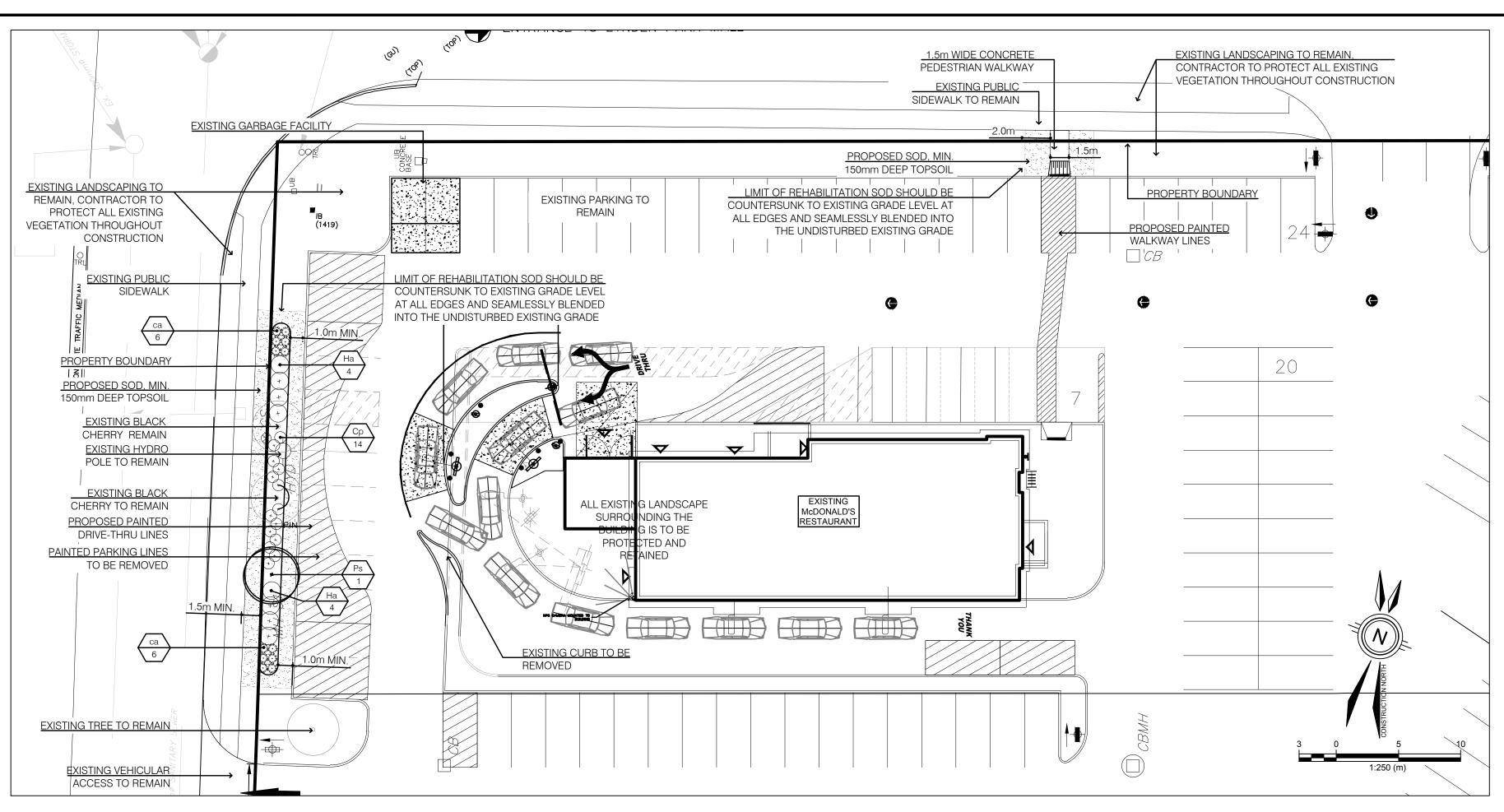
BRANTFORD, ON PROJECT NO: 110188 DRAWN BY: CHK'D BY: TW

SCALE: AS NOTED DATE: 2020-01-21

SHEET TITLE

SHEET

SIGNAGE & SITE DETAILS 5

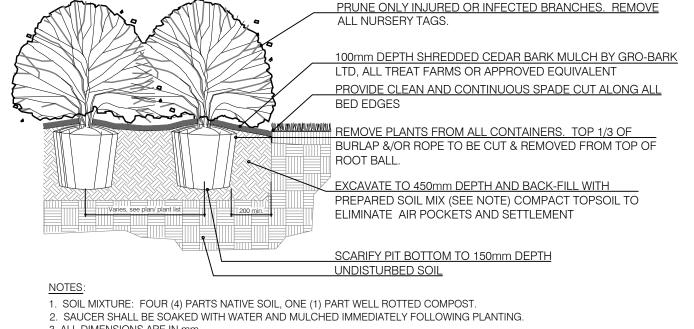


LANDSCAPE NOTES:

- ALL WORK TO BE CARRIED OUT IN ACCORDANCE WITH BY-LAWS AND CODES HAVING JURISDICTION OVER SITE LOCATION.
- COMPLETE ALL WORK TO THE SATISFACTION OF THE LANDSCAPE ARCHITECT. REPORT ANY CHANGES, DISCREPANCIES OR SUBSTITUTIONS TO THE LANDSCAPE ARCHITECT FOR REVIEW. OBTAIN APPROVAL FROM THE
- LANDSCAPE ARCHITECT BEFORE PROCEEDING. 4. IT IS THE CONTRACTOR'S RESPONSIBILITY TO DETERMINE EXISTING SERVICE
- 5. EXACT LOCATIONS OF PLANT MATERIAL WILL BE DETERMINED BY PLACEMENT OF SITE SERVICES SUCH AS HYDRO VAULTS, METERS, UTILITIES ROOF
- RAIN WATER LEADERS, DRIVEWAYS, LIGHT STANDARDS, ETC. 6. ALL PLANT MATERIAL LOCATIONS TO BE STAKED OR MARKED OUT AND
- APPROVED BY LANDSCAPE ARCHITECT PRIOR TO INSTALLATION. SUPPLY ALL PLANT MATERIAL IN ACCORDANCE WITH THE CANADIAN
- STANDARDS FOR NURSERY STOCK (8th Ed.).
- INSTALL PLANT MATERIAL ACCORDING TO DETAILS SHOWN.
- DISTURBED SOIL AREAS AROUND TREES AND SHRUBS ARE TO BE COVERED WITH SHREDDED CONIFER BARK MULCH SUCH AS 'CANADA RED' OR 'GRO-BARK' SPM MULCH, OR APPROVED EQUIVALENT. ALTERNATIVE MULCHES MUST BE APPROVED BY THE
- LANDSCAPE ARCHITECT. 10. CONTRACTOR TO UTILIZE LAYOUT DIMENSIONS WHERE PROVIDED
- 11. PROVIDE PLANTING BED AREA AS NOTED ON THE DRAWING OR TO
- ACCOMMODATE MATURE SIZE OF PLANT MATERIAL. 12. ALL SUPPORT SYSTEMS MUST BE REMOVED BY THE CONTRACTOR AT TIME OF
- FINAL ACCEPTANCE. NO EXTRAS WILL BE PAID TO COMPLETE THIS WORK.
- 13. SUPPLY AND PLACE TOPSOIL IN ACCORDANCE WITH OPSS 802 TO A MINIMUM

- DEPTH OF 150mm UNLESS OTHERWISE SPECIFIED.
- 14. SUPPLY AND PLACE SOD IN ACCORDANCE WITH OPSS 803 UNLESS
- 15. SUPPLY AND PLACE SEED IN ACCORDANCE WITH OPSS 804 UNLESS OTHERWISE SPECIFIED. ALL 5:1 OR GREATER SLOPES TO BE SEEDED WITH TACIFIER. CONTRACTOR TO PROVIDE NECESSARY EROSION CONTROL PROTECTION AS REQUIRED TO ENSURE SOIL STABILIZATION AND PROPER
- 16. ALL DIMENSIONS IN METRES UNLESS OTHERWISE NOTED.
- 17. IF DISCREPANCIES ARISE BETWEEN PLANT MATERIAL COUNT SHOWN ON DRAWING AND PLANT LIST, THE DRAWING SHALL BE CONSIDERED CORRECT. 18. CONTRACTOR TO PROVIDE MINIMUM TWO (2) YEAR WARRANTY FROM DATE
- ACCEPTED ON ALL WORK UNLESS OTHERWISE SPECIFIED. 19. ANY SITE PLAN OR GRADING AND SERVICING SHOWN IS FOR INFORMATION
- ONLY. REFER TO APPROVED DRAWINGS. 20.NOT FOR CONSTRUCTION UNLESS STAMPED, SIGNED AND DATED BY
- LANDSCAPE ARCHITECT.
- 21. DRAWINGS NOT TO BE REPRODUCED WITHOUT WRITTEN CONSENT FROM LANDSCAPE ARCHITECT.
- 22. APPROVAL OF LANDSCAPE PLAN TO BE OBTAINED FROM MUNICIPALITY. 23. FOR GRADING AND SERVICING INFORMATION REFER TO THE ENGINEER'S
- 24. FOR LIGHTING INFORMATION AND POWER DISTRIBUTION REFER TO THE
- ELECTRICAL DRAWINGS.

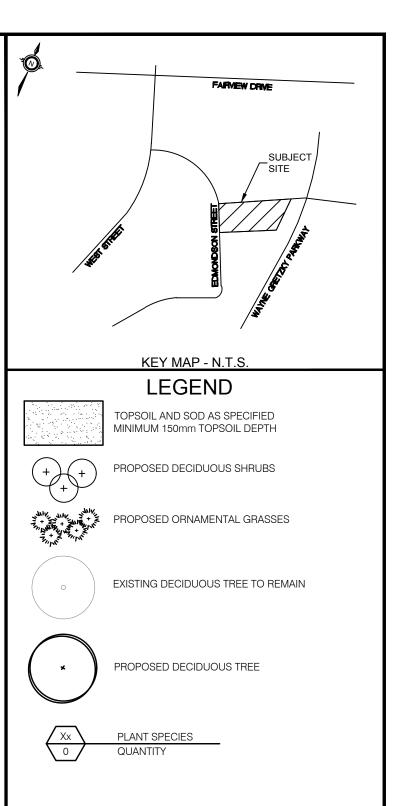
PRC	DPOSED PLANT SCHEDULE								
KEY	BOTANICAL NAME DECIDUOUS SHRUBS	COMMON NAME	CAL.	SIZE	COND	MATURE HEIGHT (m)	MATURE SPREAD (m)	O.C. SPACING (m)	QNTY.
PS	Prunus serotina	Black Cherry	50mm		WB	24.0	1.0	1.0	1
	DECIDUOUS SHRUBS								
Ср	Cornus pumila	Dwarf Red Tipped Dogwood		60cm	#3 cont	1.0	1.0	1.0	14
На	Hydrangea arborescens 'Incrediball'	Incrediball Hydrangea		30cm	#3 cont	1.5	1.5	1.0	8
	PERENNIALS/ GRASSES/ VINES								
ca	Calamagrostis x acutifolia 'Karl Foerster'	Feather Reed Grass			#1 cont	1.2	1.0	1.0	12



- 4. IN POORLY DRAINED SOILS PLANT SHRUB SLIGHTLY HIGHER THAN ADJACENT GRADE. 5. ALL PLANTS TO BE STRAIGHT AND PLANTED VERTICALLY REGARDLESS OF SLOPE.

BALLED AND BURLAPPED/POTTED SHRUB D-1

NOT FOR CONSTRUCTION



3	2020-01-21	CL	ISSUED FOR TENDER			
2	2018-08-27	CL	SPA SECOND SUBMISSION			
1	2018-02-12	CL	SUBMITTED FOR SITE PLAN APPLICATION			
#	DATE	BY	DESCRIPTION			
REVISIONS						



McDonald's Restaurants



IBI GROUP

308 - 30 Eglinton Avenue West Mississauga ON L5R 3E7 Canada tel 905 890 3550 fax 905 890 7081 ibigroup.com

26061- WAYNE GRETZKY PARKWAY

McDONALD'S RESTAURANTS OF CANADA LIMITED

299 WAYNE GRETZKY PARKWAY BRANTFORD, ONTARIO

LANDSCAPE PLAN

DESIGNED BY SCALE: DRAFT PLAN #: CHECKED BY: FILE NUMBER: 2018-02-06 SHEET NUMBER

FILE:J:\110188_McD_Gretzky\5.9 Drawings\59lsc\current\110188L.dwg LAYOUT:L1.0 LAST SAVED BY:Connor.lee, Wednesday, January 22, 2020 2:40:48 PM PLOTTED BY:Connor Lee Wednesday, January 22, 2020 3:24:07 PM

AS NOTE